

# Develop Air Connectivity in the APEC Region

**CONSOLIDATED REPORT** 

APEC Project: TWG 01 2014A

#### Produced by



#### **International Air Transport Association**

Head Office Canada: 800 Place Victoria, PO Box 113 Montreal H4Z 1M1, Quebec, Canada www.iata.org/consulting

For

Asia-Pacific Economic Cooperation Secretariat 35 Heng Mui Keng Terrace Singapore 119616 Tel: (65) 68919 600

Fax: (65) 68919 690 Email: info@apec.org Website: www.apec.org

© 2016 APEC Secretariat

APEC#216-TO-01.3



# **Table of Contents**

Table	of figures	5
Table	of Figures	5
Glossa	ry	7
List of	Abbreviations	7
1	Executive summary	12
1.1	Introduction	12
1.2	New route recommendations for APEC economies	14
1.3	Future developments of air connectivity in APEC	15
1.4	Recommendations to improve air connectivity in APEC	15
1.4.1	Australia	16
1.4.2	Brunei Darussalam	20
1.4.3	Canada	21
1.4.4	Chile	25
1.4.5	China	27
1.4.6	Hong Kong, China	30
1.4.7	Indonesia	32
1.4.8	Japan	34
1.4.9	Republic of Korea	36
1.4.10	Malaysia	38
1.4.11	Mexico	40
1.4.12	New Zealand	42
1.4.13	Papua New Guinea	44
1.4.14	Peru	46
1.4.15	The Philippines	48
1.4.16	Russia	50
1.4.17	Singapore	52
1.4.18	Chinese Taipei	54
1.4.19	Thailand	56



1.4.20 United States	58
1.4.21 Viet Nam	62
1.5 General recommendations to improve connectivity in APEC	64
Appendix A: Methodology	65
Data fueling the model	65
Gap analysis	66
Induction	68
Connecting potential	69
Demand growth	69
Other	70
Final route forecast	70
Appendix B: Overview of IATA and IATA Consulting	71
IATA	71
IATA Consulting	71



# Table of Figures

Figure 1: Summary of air connectivity in APEC	13
Figure 2: Potential new routes recommended for the APEC region	14
Figure 3: New routes recommendation for Australia	16
Figure 4: Range limit for the latest generation of aircraft from Sydney (Source: GCMap)	19
Figure 5: Range limit for the latest generation of aircraft from Bandar Seri Begawan (Source: GCMap)	20
Figure 6: New routes recommendation for Canada (Source: SRS Analyzer)	21
Figure 7: Range limit for the latest generation of aircraft from Vancouver (Source: GCMap)	23
Figure 8: Range limit for the latest generation of aircraft from Toronto (Source: GCMap)	24
Figure 9: New route recommendation for Chile	25
Figure 10: Range limit for the latest generation of aircraft from Santiago (Source: GCMap)	26
Figure 11: New routes recommendation for China	27
Figure 12: Range limit for the latest generation of aircraft from Beijing (Source: GCMap)	29
Figure 13: New route recommendation for Hong Kong, China	30
Figure 14: Range limit for the latest generation of aircraft from Hong Kong, China (Source: GCMap)	31
Figure 15: New routes recommendation for Indonesia	32
Figure 16: Range limit for the latest generation of aircraft from Jakarta (Source: GCMap)	33
Figure 17: New routes recommendation for Japan	34
Figure 18: Range limit for the latest generation of aircraft from Tokyo (Source: GCMap)	35
Figure 19: New routes recommendation for the Republic of Korea	36
Figure 20: Range limit for the latest generation of aircraft from Seoul-Incheon (Source: GCMap)	37
Figure 21: New routes recommendation for Malaysia	38
Figure 22: Range limit for the latest generation of aircraft from Kuala Lumpur (Source: GCMap)	39
Figure 23: Range limit for the latest generation of aircraft from Mexico City (Source: GCMap)	41
Figure 24: New routes recommendation for New Zealand	42
Figure 25: Range limit for the latest generation of aircraft from Auckland (Source: GCMap)	43
Figure 26: New routes recommendation for Papua New Guinea	44
Figure 27: Range limit for the latest generation of aircraft from Port Moresby (Source: GCMap)	45
Figure 28: New route recommendation for Peru	46



Figure 29: Range limit for the latest generation of aircraft from Lima (Source: GCMap)	4/
Figure 30: New routes recommendation for the Philippines	48
Figure 31: Range limit for the latest generation of aircraft from Manila (Source: GCMap)	49
Figure 32: Range limit for the latest generation of aircraft from Moscow (Source: GCMap)	51
Figure 33: New routes recommendation for Singapore	52
Figure 34: Range limit for the latest generation of aircraft from Singapore (Source: GCMap)	53
Figure 35: New routes recommendation for Chinese Taipei	54
Figure 36: Range limit for the latest generation of aircraft from Chinese Taipei (Source: GCMap)	55
Figure 37: New routes recommendation for Thailand	56
Figure 38: Range limit for the latest generation of aircraft from Bangkok (Source: GCMap)	57
Figure 39: New routes recommendation for the United States	58
Figure 40: Range limit for the latest generation of aircraft from New York (Source: GCMap)	60
Figure 41: Range limit for the latest generation of aircraft from Los Angeles (Source: GCMap)	61
Figure 42: New routes recommendation for Viet Nam	62
Figure 43: Range limit for the latest generation of aircraft from Ha Noi (Source: GCMap)	63
Figure 44: Process used to complete analytical work	65
Figure 45: Funnel approach used to conduct analysis	66
Figure 46: Example of the various assumptions being applied to determine the potential for new air	
service.	70



# Glossary

The following section presents a list of commonly used expressions and abbreviations found within the report.

**Connecting Potential** – Common rates of passengers connecting beyond/behind when travelling through a hub to/from a particular region.

**Induction/Stimulation** – Initial spike in passenger demand when a new non-stop service is offered due to better accessibility, shorter travel time, lower cost etc.

**Load Factor** – The ratio of seats sold to available seats on a particular flight.

**Direct/Non-stop** services – Refers to an air route that is flown between two airports without intermediate landing stops.

### List of Abbreviations

**PDEW** – Passenger daily each way (passenger demand in each direction between a select origin and destination).

**SDEW** – Seats daily each way (number of seats offered in each direction on a non-stop or one-stop flight segment).

**OD** – Origin and destination.

#### **Airport Codes:**

AAQ – Anapa, RUS	AQP – Arequipa, CHL	BJX – Silao, MEX
ACA – Acapulco, MEX	ARH – Arkhangelsk, RUS	BKI – Kota Kinabalu, MAS
ADL – Adelaide, AUS	ASF – Astrakhan, RUS	BKK – Bangkok, THA
AER – Sochi, RUS	ATL – Atlanta, US	BLI – Bellingham, US
AGU – Aguascalientes,	AUS – Austin, US	BMV – Buon Ma Thuot,
MEX	AYP – Ayacucho, PE	VN
AKJ – Asahikawa, JPN	BCD – Negros Occidental,	BNA – Nashville, US
AKL – Auckland, NZ	PH	BNE – Brisbane, AUS
ANF – Antofagasta, CHL	BDJ – Banjarmasin, INA	BOS – Boston, US
AOR – Alor Setar, MAS	BHE – Blenheim, NZ	BPN – Balikpapan, INA



BUR – Burbank, US	CNX – Chiang Mai, THA	EAT – Douglas County,
BWN – Bandar Seri	CSX – Changsha, PRC	US
Begawan, BD	CTS – Hokkaido, JPN	EWR – Newark, US
BXU – Butuan, PH	CTU – Chengdu, PRC	EZE – Buenos Aires, ARG
CAN – Guangzhou, PRC	CUN – Cancun, MEX	FAT – Fresno, US
CBO – Cotabato, PH	CUZ – Cusco, PE	FLL – Fort Lauderdale, US
CCP – Concepción, CHL	CVG – Cincinnati, US	FOC – Fuzhou, PRC
CEB – Cebu, PH	CXR – Nha Trang, VN	FSZ – Shizuoka, JPN
CEI – Chiang Rai, THA	DAD – Da Nang, VN	FUK – Fukuoka, JPN
CEK – Chelyabinsk, RUS	DAL – Dallas, US	GDL – Guadalajara, MEX
CEN – Ciudad Obregón,	DCA – Washington, US	GEG – Spokane, US
MEX	DEN – Denver, US	GMP – Seoul, ROK
CGK – Jakarta, INA	DFW – Dallas, US	GUM – Tamuning and
CGO – Zhengzhou, PRC	DGO – Durango, MEX	Barrigada, GUM
CGQ – Changchun, PRC	DGT – Dumaguete, PH	GYS – Guangyuan, PRC
CGY – Cagayan de Oro	DJB – Jambi City, INA	HAK – Haikou, PRC
and Iligan, PH		HAN – Ha Noi, VN
CHC – Christchurch, NZ	DLC – Dalian, PRC	HGH – Hangzhou, PRC
CJA – Cajamarca, PE	DLI – Da Lat, VN	HKG – Hong Kong, China,
CJC – Calama, CHL	DME – Domodedovo, RUS	НКС
CJJ – Cheongwon-gu,	DMK – Bangkok, THA	HKT – Phuket, THA
ROK	DPS – Bali, INA	HND – Tokyo, JPN
CJU – Jeju, ROK	·	HNL – Honolulu, US
CKG – Chongqing, PRC	DRW – Darwin, AUS	HRB – Harbin, PRC
CLT – Charlotte, US	DTW – Detroit, US	HUI – Hue, VN
CME – Ciudad del	DUD – Dunedin, NZ	HUZ – Huizhou, PRC
Carmen, MEX	DVO – Davao City, PH	IAD – Washington, US
CNS – Cairns, AUS		



IAH – Houston, US	KOJ – Kirishima, JPN	MIA – Miami, US
ICN – Seoul, ROK	KRR – Krasnodar, RUS	MLM – Alvaro Obregon,
ILO – Ilo, PE	KUF – Samara, RUS	Michoacan, MEX
IQQ – Iquique, CHL	KUL – Kuala Lumpur,	MNL – Manilla, PH
IQT – Iquitos, PE	MAS	MRY – Monterey, US
ISG – Ishigaki, JPN	KWL – Guilin, PRC	MSP – Minneapolis–Saint
ITM – Osaka, JPN	KZN – Tatarstan, RUS	Paul, US
IWK – Iwakuni, JPN	LAS – Las Vegas, US	MTT – Cosoleacaque, MEX
JFK – New York, US	LAX – Los Angeles, US	MTY – Apodaca, MEX
JHB – Johor, MAS	LED – Saint Petersburg, RUS	MZG – Magong City, CT
JJN – Quanzhou, PRC	SVX – Yekaterinburg, RUS	NBC – Nizhnekamsk, RUS
JNZ – Jinzhou, PRC	LGA – NY–La Guardia, US	NGB – Ningbo, PRC
JOG – Yogyakarta, INA	LGK – Padang Matsirat,	NGO – Nagoya, JPN
JUL – Juliaca, PE	Langkawi, MAS	NKG – Nanjing, PRC
KBR – Kota Bharu, MAS	LHW – Lanzhou, PRC	NKM – Nagoya, JPN
KBV – Krabi, THA	LIM – Lima, PE	NNG – Nanning, PRC
KCH – Kuching, MAS	LOP – Lombok, INA	NPE – Napier, NZ
KGD – Kaliningrad, RUS	LPF – Liupanshui, PRC	NPL – New Plymouth, NZ
KHH – Kaohsiung, CT	LPT – Lampang, THA	NRT – Tokyo, JPN
KHN – Nanchang, PRC	MBT – Masbate City, PH	NSN – Nelson, NZ
KIX – Osaka, JPN	MCC – Sacramento, US	NTG – Nantong, PRC
KKE – Kerikeri, NZ	MCO – Orlando, US	OAK – Oakland, US
KLO – Kalibo, PH	MDW – Chicago, US	OAX – Oaxaca, MEX
KMG – Kunming, PRC	MDZ – Mendoza, ARG	OKA – Naha, JPN
KNH – Kinmen, PRC	MEL – Melbourne, AUS	OOL – Gold Coast, AUS
KNO – Kuala Namu, INA	MEX – Mexico City, MEX	ORD – Chicago, US
	MFM – Macau, MAC	



OVB – Novosibirsk, RUS	RDU – Raleigh, Durham,	SMF – Sacramento, US
OZC – Ozamiz, PH	US	SNA – Santa Ana, US
PDG – Sumatra, INA	REP – Siem Reap, KHM	SOC - Solo/Surakarta,
PEK – Beijing, PRC	REX – Reynosa, US	INA
PEN – Penang, MAS	RGN – Mingaladon, MMR	SPN – Saipan, US
PER – Perth, AUS	RNO – Reno, US	SRG – Semarang, INA
PHL – Philadelphia, US	ROC – Rochester, US	STL – St. Louis, US
PHX – Phoenix, US	ROT – Rotokawa, NZ	STW – Stavropol Krai,
PIU – Piura, PE	ROV – Rostov-on-Don,	RUS
PLM – Palembang, INA	RUS	SUB – Surabaya, INA
·	RSU – Yeosu, ROK	SVO – Moscow, RUS
PLW – Palu, INA	RTW – Saratov City, RUS	SVX – Koltsovo, RUS
PMC – Puerto Montt, CHL	RXS – Roxas City, PH	SWA – Jieyang Chaoshan,
	SAN – San Diego, US	PRC
PMR – Palmerston North City, NZ	SCL- Santiago, CHL	SYD – Sydney, AUS
PNK – Pontianak, INA	SEA – Seattle, US	SYO – Sakata, JPN
POM – Port Moresby,	SFO – San Francisco, US	SYX – Sanya, PRC
PNG	SGN – Ho Chi Minh, VN	SZX – Shenzhen, PRC
PPQ – Paraparaumu, NZ	SHA – Shanghai, PRC	TAC – Tacloban, PH
PQC – Phu Quoc, VN	SHE – Shenyang, PRC	TAM – Tampico, MEX
PSP – Palm Springs, US	SIN – Singapore, SGP	TAO – Qingdao, PRC
PUS – Busan, ROK	SIP – Simferopol, UKR	TAV – Tau, ASM
PVG – Shanghai, PRC	SJC – San Jose, US	TBP – Tumbes, PE
PVR – Puerto Vallarta,	SJD – San Jose del Cabo,	TDX – Trat, THA
MEX	MEX	TGG – Kuala Terengganu,
PXU – Pleiku, VN	SLC – Salt Lake City, US	MSA
PYX – Pattaya, THA	SLP – San Luis Potosi, MEX	TGZ – Chiapa de Corzo, MEX



TIJ – Tijuana, MEX	VII – Vinh, VN	YQM – Moncton, CDA
TKG – Bandar Lampung,	VKO – Moscow, RUS	YQR – Regina, CDA
INA	VOZ – Voronezh, RUS	YSJ – Saint John, CDA
TLC – Toluca, MEX	VSA – Villahermosa, MEX	YTS – Timmins, CDA
TNA – Jinan, PRC	VVO – Vladivostok, RUS	YUL – Montreal, CDA
TPE – Taipei, CT	WAG – Whanganui, NZ	YVR – Vancouver, CDA
TPP – Tarapoto, PE	WEH – Weihai, PRC	YWG – Winnipeg, CDA
TRC – Torreon, MEX	WLG – Wellington, NZ	YXC – Cranbrook, CDA
TRU – Trujillo, PE	WNZ – Wenzhou, PRC	YXS – Prince George, CDA
TSA – Songshan, CT	WRE – Whangarei city,	YXT – Terrace-Kitimat,
TSN – Tianjin, PRC	NZ	CDA
TTJ – Tottori, JPN	WUH – Wuhan, PRC	YYB – North Bay, CDA
TXG – Taichung, CT	WUX – Wuxi, PRC	YYC – Calgary, CDA
TYN – Taiyuan, PRC	XIY – Xi'an, PRC	YYJ – Victoria, CDA
UFA – Ufa, RUS	XMN – Xiamen, PRC	YYZ – Toronto, CDA
UIH – Qui Nhon, VN	YEG – Edmonton, CDA	YZP – Sandspit, CDA
UKB – Kobe, JPN	YGJ – Yonago, PRC	YZR - Sarnia, CDA
UPG – Makassar, INA	YHZ – Halifax, CDA	ZAL – Valdivia, CHL
URC – Urumqi, PRC	YKA – Kamloops, CDA	ZCL – Calera de Victor
USM – Koh Samui, THA	YLW – Kelowna, CDA	Rosales, MEX
VCL – Chu Lai, VN	YNJ – Yanji, PRC	ZQN – Queenstown, NZ
VDH – Dong Hoi, VN	YOW – Ottawa, CDA	ZUH – Zhuhai, PRC
VER – Veracruz, MEX	YPR – Prince Rupert, CDA	



# 1 Executive summary

#### 1.1 Introduction

Improved air connectivity can be a catalyst for the growth of travel and trade, ultimately enhancing economic and social development and creating jobs, especially for women, young people, and in rural areas.

This important research project was proposed in 2014 by Thailand and co-sponsored by Australia; Indonesia; Malaysia; Peru; the Philippines; and Chinese Taipei with the aim to develop air connectivity in the APEC Region and in turn stimulate a more efficient flow of goods, services, capital and people.

The project was approved in December 2014, and in May 2015 IATA Consulting was selected to complete this project. Between May 2015 and July 2016, a market demand assessment and analysis of true Origin/Destination air traffic demand between the APEC economies was conducted, that was calibrated with existing flights, seat capacity and flight schedules, using IATA's travel intelligence software. The results were aligned with an analysis of new aircraft with increased flying range.

To achieve air connectivity with non-stop flights between every APEC economy, there are 210 economy pairs possible of which:

- 131 (62%) are connected with non-stop flights
- 79 (38%) are NOT connected with non-stop flights

Of the 79 economy pairs that are currently not connected with non-stop flights:

- 47 (22%) cannot be connected due to aircraft technology limitations
- 6 (3%) can be connected based on the market demand recommendations of this project

This consolidated report is complemented by an executive summary report, and 21 customized APEC economy reports, that provide greater details and make market demand driven recommendations for new non-stop flights, hubs, and improved flight schedule connection times. This can help airlines and regulators make faster decisions to improve air connectivity across the APEC Region.



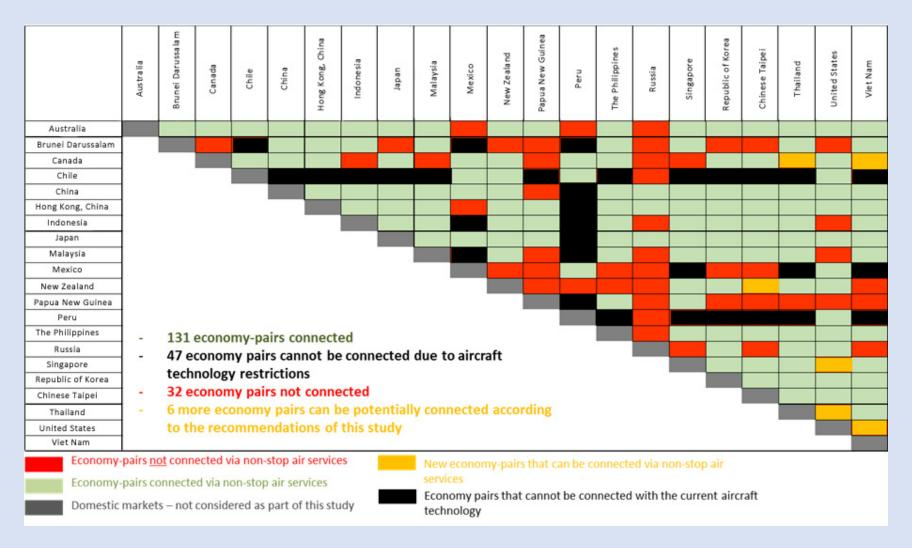


Figure 1: Summary of air connectivity in APEC



#### **1.2** New route recommendations for APEC economies

Based on a market demand assessment that included an analysis of over 18,500 routes, recommendations were made for new non-stop flights, hubs, and improved flight schedule connection times that can help airlines and regulators make faster decisions to improve air connectivity across the APEC Region.



Figure 2: Potential new routes recommended for the APEC region



# 1.3 Future developments of air connectivity in APEC

One of the greatest challenges in connecting APEC economies by air is the physical distance between the economies on the two sides of the Pacific Rim. At present, the majority of transpacific traffic is routed through hubs in North Asia such as HKG, HND, NRT and ICN, and hubs on the West Coast in Canada and the United States such as LAX, SFO, SEA and YVR. These hubs are home to some of the world largest airlines and run at the optimal efficiency to facilitate air connectivity.

Aircraft technology had improved over the years and the latest aircraft in the market such as the Airbus A350 and Boeing B787 are capable of flying ultra-long-haul routes up to 14,000km<sup>1</sup>. It is therefore expected that more trans-pacific non-stop routes will be opened. However, even with the latest aircraft technology, there are still 47 APEC economy pairs unable to connect due to the physical distance. It is foreseen that in the future APEC will still need to rely on the major hubs to bridge the economies that cannot be connected directly.

Tourism Ministers have recognized the importance of air connectivity in the APEC region. On May 28 and 29 of 2016, the 9th Tourism Ministerial Meeting was held in Lima, Peru, under the theme "Connecting Asia-Pacific Tourism through Travel Facilitation" to emphasize air connectivity and travel facilitation as key catalysts to further enhance economic development through travel and tourism in the APEC region. APEC economies should follow this strategic direction in order foster efficient and secure travel to achieve the target of 800 million international tourists among APEC economies by 2025 as agreed to in the Macao Declaration in 2014 and supported by the APEC Leaders in 2014.

# 1.4 Recommendations to improve air connectivity in APEC

This section summarizes the recommendations on new routes that can be opened from each APEC economy in the medium term. It also highlights some recommended changes to the current flight schedules that will enhance the connectivity in major hub airports in APEC.

APEC Project TWG 01 2014A – Develop Air Connectivity in the APEC Region

<sup>&</sup>lt;sup>1</sup> Based on published range for the base model of each aircraft type. Specific operating conditions may affect the range of the aircraft.



#### 1.4.1 Australia



Figure 3: New routes recommendation for Australia

- MEL SFO
- BNE SGN
- ADL LAX
- MEL YVR
- MEL ICN
- BNE HKT

- MEL POM
- BNE MNL
- PER MNL
- BNE YVR<sup>2</sup>
- PER SGN

<sup>&</sup>lt;sup>2</sup>BNE to YVR route had started by Air Canada in June 2016



- Emirates flight 419 from SYD could arrive approximately three hours later at 04:00 in order to provide shorter connecting times to all key connecting markets which have departures commencing at 06:00.
- Thai Airways flight 484 from PER arriving at 15:05, and Thai Airways flight 476 from SYD arriving at 15:25, may consider landing one hour later in order to provide a connecting time shorter than three hours.
- Thai Airways flight 474 from BNE arriving at 20:10, and TG flight 466 from MEL at 20:35 with onward connections to numerous secondary destinations (SGN, HAN, KBV, and CEI), could be optimized through an earlier arrival in the afternoon at approximately 16:00.
- Thai Airways flight 461 (scheduled departure at 08:10) departing slightly later in the day (10:00am) would allow some behind connections. All other departures to Australia depart at night, or in the evening, allowing for arrivals in the day to easily connect onwards.
- Malaysia Airlines flight 140 could significantly optimize connection time if it was to arrive two to three hours later than its current scheduled 03:20 arrival. Most onward departures for Malaysia Airlines occur after 07:00.
- Air Asia X flight 237 from PER arriving at 12:15; it is currently necessary to wait 3-4 hours for many onward connections including key markets such as HKT, TPE and PVG. Having the flight arrive 2 hours later would optimize these connections.
- Air Asia X flight 233 from PER arriving at 22:25 has very limited onward connecting options and bringing the schedule forward to earlier in the day would allow for more connecting options. A similar recommendation applies to Malaysia Airlines flight 124 (arrival at 22:00); arriving two hours earlier in the day would enable more onward connections.
- All of the Australian flights depart at approximately the same time in Australia and arrive between 06:30 and 07:00 in LAX. Connections to YVR could be improved as wait times are currently at least 3 hours. Due to the frequency of flights to other primary connecting destinations beyond/behind LAX there are no other suggested schedule changes.
- For flights from LAX to Australia departures also occur around the same time, leaving between 22:15 and 23:35, behind connections are well aligned with these departures.
- Cathay Pacific flight 138 from SYD arrives approximately 2 hours before all other inbound flights from Australia. As this results in long connecting times in HKG (3 to 4 hours on most market) a later evening departure from SYD would make the connecting options more convenient.



- Cathay Pacific flight 178 departing MEL at 00:50 arriving at 07:00 could be delayed by one hour in order to optimize connections to NKG.
- All of the evening flights from Australia to HKG arriving between 17:45-17:55 could be scheduled to arrive earlier in order to catch onward connections to ICN, FOC, YYZ and certain other markets.
- Most of the flights departing HKG to Australia are well connected. As seen at other hub airports, morning departures are often unable to capture some key connecting markets, such as ICN or NKG on Cathay Pacific flight 139 to SYD departing at 08:40. If these morning departures were to leave slightly later, they would provide additional connecting options.
- Many flights departing Australia in the afternoon arrive in SIN in the evening, with about nine scheduled flights from Australia in the 20:40-00:20 time period. These flight have limited connecting options until morning departures the next day. If flights were scheduled to arrive slightly earlier in the day, it would provide accessibility to many key onward connecting markets.
- For flights heading to Australia, the morning departures from SIN between 07:05 and 09:40
  have limited options for behind connections. It is recommended that these departures be
  pushed back by around 45 minutes in order to enable more morning wave connections.
- Singapore Airlines flight 242 from SYD arriving at 00:20, and Singapore Airlines flight 208 from MEL arriving at 00:20, could both be scheduled to arrive later in the morning (03:00-04:00). Current wait times on almost all connections are over 6 hours.
- There are typically three flights per day from Australia to ICN. Asiana Airlines flight 603 from SYD arriving at 18:50 could be optimized by arriving approximately one hour earlier.
   Currently most connections to top destinations are unavailable, or are within less than 45 minutes.
- Qantas flight 61 from BNE arriving at 18:00 has limited onward connecting options.
   Currently, departures to the top onward destinations such as CTS, ITM and NGO, occur within less than 45 minutes, preventing accessibility to many of these destinations. It would be better for this flight to arrive slightly earlier in the day.
- Departures to Australia occur primarily in the evening between 19:00 and 20:00. Currently arrivals from key behind connecting markets (CTS, ITM, NGO, and FUK) are scheduled approximately 4 hours earlier between 15:00-16:00. Should the evening departures leave slightly earlier, they would better accommodate these connecting passengers.
- Flights from SYD and BNE on Hawaiian Airlines flights arriving at 10:25 and 11:15 could be scheduled to arrive slightly later in order to shorten connection times to JFK, and LAS, which are both over a four-hour wait.



#### New aircraft technology

The following map illustrates the range limit<sup>2</sup> of the latest aircraft technology from Airbus (A350-900) and Boeing (B787-9):



Figure 4: Range limit for the latest generation of aircraft from Sydney (Source: GCMap)

<sup>&</sup>lt;sup>2</sup> For illustration only. Based on published range for the base model of each aircraft type. Specific operating conditions may affect the range of the aircraft.



#### 1.4.2 Brunei Darussalam

#### New routes

IATA analyzed the supply and demand to all major OD markets to and from Brunei Darussalam and concluded that Brunei Darussalam is adequately served. As a result, there is no immediate new route opportunity recommendations for Brunei Darussalam. However, IATA would recommend Brunei Darussalam to continue to monitor the market evolution and reassess new air services opportunities on a regular basis.

#### Schedule improvements

IATA examined flights departing to and from Brunei Darussalam and found that the connecting waves of Royal Brunei Airlines are well balanced. Based on the analysis, there are currently no recommendations for connectivity improvements at Brunei International Airport

#### New aircraft technology

The following map illustrates the range limit<sup>3</sup> of the latest aircraft technology from Airbus (A350-900) and Boeing (B787-9):



Figure 5: Range limit for the latest generation of aircraft from Bandar Seri Begawan (Source: GCMap)

<sup>&</sup>lt;sup>3</sup> For illustration only. Based on published range for the base model of each aircraft type. Specific operating conditions may affect the range of the aircraft.



# 1.4.3 Canada

#### New routes



Figure 6: New routes recommendation for Canada (Source: SRS Analyzer)

- YYZ MNL
- YYZ SGN
- YVR MEL
- YYZ CAN
- YVR BKK
- YVR BNE<sup>4</sup>
- YYZ BKK

 $<sup>^{\</sup>rm 4}$  BNE to YVR route was started by Air Canada in June 2016



- Air Canada flight 64 from Incheon currently arrives in YVR at 11:50. If the arrival time can be brought forward by 45 minutes to 11:05, it will allow 10 more domestic and US connections to YXS, YYJ, YKA, YPR, YYZ, YXT, YZP, YLW, YYC and LAX.
- Air Canada flight 7 for Hong Kong, China currently leaves YVR at 13:20, missing connections from seven domestic markets – namely YYJ, YSJ, YXC, YYZ, YWG, YKA and YEG. These connections can be enabled if the departure time moves back 45 minutes to 14:05.
- WestJet flight 1865 from Honolulu currently arrives in YVR at 07:10; if the arrival time can be made earlier by 40 minutes, it will enable six more onward connections to YYC, YQR, YYZ, YXT, YSJ and YUL.
- Air Canada flight 16 from HKG currently arrives in YYZ at 18:10, missing seven domestic and U.S. connections by 20 minutes. If the arrival time can be brought forward to 17:50, it will allow connections to JFK, EWR, YZR, YYB, YSB, IAD, DEN and YUL.
- Air Canada flight 87 departing for PVG currently leaves YYZ at 13:00. If this flight were brought back to 13:40, it would allow 11 more connections from Canada and the U.S., namely DTW, YOW, LGA, YTS, PHL, BOS, ROC, STL, YUL, YXU and DEN.
- Air Canada flight 31 departing for PEK leaves YYZ at 14:55 and misses connections from 12 Canadian and U.S. cities. If the departure were retimed to 15:25, it will allow connections from YQB, MSY, Newark, YXU, BOS, YOW, LGA, YWG, DCA, YTS, YQM and YUL.
- WestJet flight 1237 from MCO arrives in YYZ at 14:28 and misses six domestic onward connections in a 30-minute timeframe. If it were retimed to arrive at 13:58, it could potentially allow connections to YUL, YVR, YHZ, YEG, YYC and YFC.



#### New aircraft technology

The following maps illustrate the range limit<sup>5</sup> of the latest aircraft technology from Airbus (A350-900) and Boeing (B787-9):



Figure 7: Range limit for the latest generation of aircraft from Vancouver (Source: GCMap)

<sup>&</sup>lt;sup>5</sup> For illustration only. Based on published range for the base model of each aircraft type. Specific operating conditions may affect the range of the aircraft.





Figure 8: Range limit for the latest generation of aircraft from Toronto (Source: GCMap)



#### 1.4.4 Chile

#### *New route*



Figure 9: New route recommendation for Chile

SCL – CUZ

- LATAM airlines flight 801 bound for AKL currently leaves SCL at 23:55. Should the departure time be moved back by 40 minutes to 00:35, the flight will be able to allow more connections from IQQ, CJC and LIM.
- By moving the departure time of LATAM flight 532 to JFK by 35 minutes to 22:50, it will allow connections from MCC, CCP, and EZE.
- If LATAM flight 704 to Madrid is retimed by 25 minutes to a 18:40 departure from SCL, it will allow connections from CCP, CJC, PMC, ZAL and MDZ.



## New aircraft technology

The following map illustrates the range limit<sup>6</sup> of the latest aircraft technology from Airbus (A350-900) and Boeing (B787-9):



Figure 10: Range limit for the latest generation of aircraft from Santiago (Source: GCMap)

<sup>&</sup>lt;sup>6</sup> For illustration only. Based on published range for the base model of each aircraft type. Specific operating conditions may affect the range of the aircraft.



# 1.4.5 China

#### New routes



Figure 11: New routes recommendation for China

- SHE SIN
- DLC BKK
- SHE BKK
- PEK FUK
- PVG PEN
- CGO SIN<sup>7</sup>
- DLC SIN
- PVG MEX<sup>8</sup>

 $<sup>^{7}\,\</sup>mathrm{Tigerair}$  commenced the SIN – CGO route from June 2016

<sup>&</sup>lt;sup>8</sup> Aeromexico started the PVG – MEX route from February 2016



- Air China flight 137 currently departs PEK for GMP at 18:45. Should the departure time be moved back by 15 minutes to 19:00, it would enable 5 more domestic connections (KHN, TAO, CKG, XIY and CGQ), and 2 more connections from the US (SFO, LAX).
- Air China flight 161 currently departs PEK for KIX at 16:25. Delaying the departure time by 15
  minutes would enable more domestic connections of flights arriving from KMG, NNG, NKG,
  ZUH and CAN.
- Delta Airlines flight 188 currently leaving PEK for DTW at 16:50 would benefit from delaying the departure time by 15 minutes. This would enable more domestic connections from XIY, SZX, WNZ, LPF and DLC.
- American Airlines flight 262 departs PEK for DFW at 16:25. Moving back the departure time
  by 15 minutes would enable additional domestic connections from KMG, NNG, FOC, JJN,
  HGH, NKG, ZUH, CAN, PVG and SHA.
- Air New Zealand flight 288 currently departs PVG for AKL at 14:15. Should the departure time be moved back by 15 minutes to 14:30, it would enable more connections from China (SHE, HUZ, JJN, HRB, KWL, JNZ) as well as from NRT and HKG.
- Shanghai Airlines flight 841 currently departs PVG for BKK at 22:30. Moving back the
  departure time by 15 minutes would enable more connections of flights arriving from China
  (CGQ, SHE, FOC, DLC, KHN and TSN) as well as from Japan (AKJ and NRT).
- China Eastern Airlines flight 719 currently departs PVG for NGO at 11:40. Should the departure time be moved back by 15 minutes to 11:55, it would enable more connections from domestic airports (PEK, NNG, XIY, LHW and WUH) as well as from HKG and TPE.
- China Eastern Airlines flight 759 currently departs PVG for PNH at 20:00. Should the
  departure time be moved back by 15 minutes, it would enable more connections from
  domestic airports (SHE, DLC, PEK, YNJ, HRB, TSN) as well as from ORD, FUK, SEA and AUK.
- China Southern Airlines flight 329 currently departs CAN for YVR at 14:00. Should the
  departure time be moved back by 15 minutes to 14:15, it would enable more connections
  from domestic airports (NKG, GYS, CKG, WNZ and SWA) as well as from PEN and RGN.
- China Southern Airlines flight 381 currently departs CAN for BNE at 21:15. Should the departure time be moved back by 15 minutes to 21:30, it would enable more connections from domestic airports (LIG, SHA, NTG, CGQ, KMG and PEK).



 Thai Airways flight 669 currently departs CAN for BKK at 15:45. Delaying the departure time by 15 minutes would enable more connections of flights arriving from LHW, CTU, TYN and HGH.

#### *New aircraft technology*

The following map illustrates the range limit<sup>9</sup> of the latest aircraft technology from Airbus (A350-900) and Boeing (B787-9):



Figure 12: Range limit for the latest generation of aircraft from Beijing (Source: GCMap)

APEC Project TWG 01 2014A – Develop Air Connectivity in the APEC Region

<sup>&</sup>lt;sup>9</sup> For illustration only. Based on published range for the base model of each aircraft type. Specific operating conditions may affect the range of the aircraft.



## 1.4.6 Hong Kong, China

#### New route



Figure 13: New route recommendation for Hong Kong, China

HKG – HNL

- Cathay Pacific flight 897 from LAX currently arrives into HKG at 15:25. Should the arrival time be brought forward by 30 minutes to 14:55, it will allow 9 extra connections to APEC economies in South East Asia, namely BKK, BKI, HGH, CGK, KUL, PVG, TPE, SGN and CEB.
- Similarly, Cathay Pacific flight 841 from JFK is currently missing 6 connections to BKK, MNL, SIN, TPE, HKT and PER. These connections can be made available if the arrival time is moved forward 35 minutes to 13:25.
- Cathay Pacific flight 870 departing for SFO currently leaves HKG at 14:15. By moving back
  the departure time by 40 minutes to 14:55, it will allow 6 more connections from other
  APEC economies cities: HGH, HAN, WUH, XMN, WNZ and TPE.
- Cathay Pacific flight 826 leaves HKG for YYZ at 17:10. By moving the departure time back by 45 minutes to 17:55, it will allow 8 more connections from TXG, CTU, XMN, KHH, SIN, NKG, NGB, and HKT.



#### New aircraft technology

The following map illustrates the range  $limit^{10}$  of the latest aircraft technology from Airbus (A350-900) and Boeing (B787-9):



Figure 14: Range limit for the latest generation of aircraft from Hong Kong, China (Source: GCMap)

 $<sup>^{10}</sup>$  For illustration only. Based on published range for the base model of each aircraft type. Specific operating conditions may affect the range of the aircraft.



#### 1.4.7 Indonesia

#### **New routes**

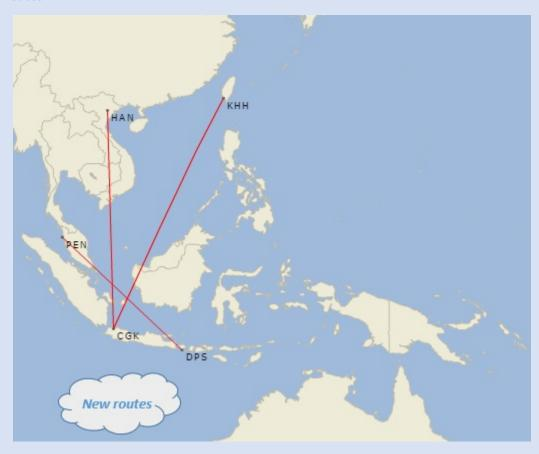


Figure 15: New routes recommendation for Indonesia

- DPS PEN
- CGK HAN
- KHH CGK

- Garuda Indonesia flight 898 from CGK to CAN currently leaves CGK at 08:40. Should the
  departure time be moved back by 30 minutes to 09:10, it will allow extra connections from 7
  domestic destinations: SUB, LOP, PLM, DPS, PDG, TKG and BDJ.
- The morning Garuda Indonesia flight 866 departure to BKK currently leaves CGK at 9:40. By moving the departure time ahead by 45 minutes to 10:25 will allow 9 more domestic connections from PLW, JOG, SOC, SRG, PLM, PNK, SUB, DJB, and TKG.



Currently the Garuda Indonesia flight 713 from SYD arrives into CGK at 15:45. If the arrival
time can be brought forward to 15:00, it will allow better onwards domestic connections to
SIN, BKK, PNK, SUB, KNO, JOG, PLM and SRG.

#### New aircraft technology

The following map illustrates the range limit<sup>11</sup> of the latest aircraft technology from Airbus (A350-900) and Boeing (B787-9):



Figure 16: Range limit for the latest generation of aircraft from Jakarta (Source: GCMap)

APEC Project TWG 01 2014A – Develop Air Connectivity in the APEC Region

<sup>&</sup>lt;sup>11</sup> For illustration only. Based on published range for the base model of each aircraft type. Specific operating conditions may affect the range of the aircraft.



# 1.4.8 Japan

#### **New routes**



Figure 17: New routes recommendation for Japan

- FUK PEK
- NRT LAS

#### NRT – MCO

- All Nippon Airways flights 2152 from CTS currently arrive in NRT at 09:25. If the arrival time
  can be made earlier by 35 minutes to 08:50, it will allow 3 more international connections to
  Chinese markets: PVG, XMN, and HKG.
- All Nippon Airways flights 968 from PVG currently arrive in HND at 05:40. A total of 7 more domestic connections, to IWK, YGJ, SYO, KOJ, TTJ, ISG and UKB, will be enabled if the arrival time can be brought forward by 50 minutes to 04:50.
- All Nippon Airways flights 105 from LAX currently arrive in HND at 05:00. 1 more domestic connections to ISG will be enabled if the arrival time can be brought forward by 10 minutes to 04:50.



#### New aircraft technology

The following map illustrates the range  $limit^{12}$  of the latest aircraft technology from Airbus (A350-900) and Boeing (B787-9):



Figure 18: Range limit for the latest generation of aircraft from Tokyo (Source: GCMap)

<sup>&</sup>lt;sup>12</sup> For illustration only. Based on published range for the base model of each aircraft type. Specific operating conditions may affect the range of the aircraft.



#### 1.4.9 Republic of Korea

#### **New routes**



Figure 19: New routes recommendation for the Republic of Korea

- ICN MEL
- PUS SIN

- Korean Air flight 17 currently departs ICN for LAX at 15:00. Should the departure time be changed by 25 minutes to 15:25, it will enable 5 more connections from NKM, PVG, CGO, TSN and KIX.
- Korea Air flight 641 bound for SIN currently leaves ICN at 18:40. By moving the departure time by 20 minutes to 19:00, it will allow more connections from North America, namely SEA, LAX, SFO and YVR.
- Asiana flight 741 currently leaves for BKK at 18:30. By postponing the departure time by 10 minutes, it will allow 2 more connections from SFO and LAX.
- Asiana flight 232 to HNL currently leaves ICN at 20:20 and is missing connections from PVG, PEK, SGN, WEH and NKM. These connections can be enabled should the departure time retimed by 40 minutes to 21:00.



The following map illustrates the range limit<sup>13</sup> of the latest aircraft technology from Airbus (A350-900) and Boeing (B787-9):



Figure 20: Range limit for the latest generation of aircraft from Seoul-Incheon (Source: GCMap)

<sup>&</sup>lt;sup>13</sup> For illustration only. Based on published range for the base model of each aircraft type. Specific operating conditions may affect the range of the aircraft.



## 1.4.10 Malaysia

#### New routes

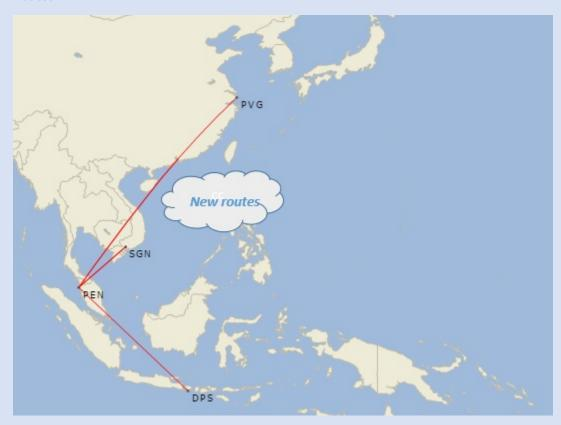


Figure 21: New routes recommendation for Malaysia

- PEN PVG
- PEN SGN
- PEN DPS

- Malaysia Airlines flight 140 from SYD could significantly optimize connection time if it was to arrive two to three hours later than its current scheduled 03:20 arrival. Most onward departures for Malaysia Airlines occur after 07:00.
- Malaysia Airlines 129 to MEL is currently departing at 10:30. By delaying the departures for 20 minutes, it will allow better connections from domestic cities of JHB, AOR and TGG.



- For Air Asia X flight 237 from PER arriving at 12:15, it is currently necessary to wait 3-4 hours for many onward connections, including key markets such as HKT, TPE and PVG. Having the flight arrive 2 hours later would optimize these connections.
- The AirAsia X flight 506 to ICN, and flight 532 to ITM, are both departing at 01:00. By delaying both departures to 01:40, it will allow connections from 6 more cities in the region, namely KCH, HKT, KBR, DPS, PEN and SUB.

The following map illustrates the range limit<sup>14</sup> of the latest aircraft technology from Airbus (A350-900) and Boeing (B787-9):



Figure 22: Range limit for the latest generation of aircraft from Kuala Lumpur (Source: GCMap)

APEC Project TWG 01 2014A – Develop Air Connectivity in the APEC Region

<sup>&</sup>lt;sup>14</sup> For illustration only. Based on published range for the base model of each aircraft type. Specific operating conditions may affect the range of the aircraft.



#### 1.4.11 Mexico

#### **New routes**

IATA analyzed the supply and demand to all major OD markets to and from Mexico and was able to identify MEX – PVG as one of the potential routes. This route was started by Aeroméxico in February 2016. Other markets to/from Mexico are adequately served. As a result, there is no immediate new route opportunity recommendations for Mexico. However, IATA would recommend Mexico to continue to monitor the market evolution and reassess new air services opportunities on a regular basis.

- Currently Aeroméxico flight 623 from IAD arrives into MEX at 05:07. By shifting forward the
  arrival time by 10 minutes it will enable a better connection with a range of domestic
  destinations in Mexico, including AGU, GDL, TRC, MRY, CEN, CME, MTT and REX.
- Similarly, by shifting forward the arrival time of Aeroméxico flight 401 by 20 minutes to 05:00 will enable better domestic connections to AGU, GDL, TRC, MRY, CEN, CME, MTT and REX.
- For Aeroméxico flight 2682 to DFW, if the departure time can delay for 30 minutes, it will allow connections from TAM, GDL, ACA, ZCL, PVR, DGO, VSA, and OAX.
- Bringing up the arrival time of InterJet flight 3971 from DFW by 30 minutes, to 17:30, will allow for connections to OAX, VSA, AGU, and TGZ.
- Currently the InterJet flights 3986 to IAH is missing connecting passengers from 10 domestic markets. Delaying the flight departure time by 60 minutes to 10:30 will allow for passengers from VSA, TGZ, BJX, AGU, SLP, CUN, MTT, VER, ZCL, and OAX.



The following map illustrates the range limit<sup>15</sup> of the latest aircraft technology from Airbus (A350-900) and Boeing (B787-9):



Figure 23: Range limit for the latest generation of aircraft from Mexico City (Source: GCMap)

<sup>&</sup>lt;sup>15</sup> For illustration only. Based on published range for the base model of each aircraft type. Specific operating conditions may affect the range of the aircraft. Operating at high altitude airports may have an impact on aircraft performance.



### 1.4.12 New Zealand

### New route



Figure 24: New route recommendation for New Zealand

AKL – TPE

## Schedule improvements

Air New Zealand flight 99 to NRT currently leaves AKL at 08:45. If the departure time can be
delayed by 35 minutes to 09:20, it will allow 12 more domestic connections to this flight.
The domestic connections include CHC, WLG, NPL, KKE, WRE, ROT, PMR, WAG, BHE, NPE,
NSN, and PPQ.



- By shifting the departure time of Air New Zealand flight 703 to SYD by 15 minutes from 09:00 to 09:15, it will allow 5 more connections from CHC, WLG, PMR, WAG, and BHE.
- Air New Zealand flight 80 from HKG currently lands in AKL at 10:00. If the arrival time can shift forward by 30 minutes, it will allow for better connections onwards to CHC, WLG and NPL.

The following map illustrates the range limit<sup>16</sup> of the latest aircraft technology from Airbus (A350-900) and Boeing (B787-9):



Figure 25: Range limit for the latest generation of aircraft from Auckland (Source: GCMap)

<sup>&</sup>lt;sup>16</sup> For illustration only. Based on published range for the base model of each aircraft type. Specific operating conditions may affect the range of the aircraft.



## 1.4.13 Papua New Guinea

#### *New route*



Figure 26: New route recommendation for Papua New Guinea

POM – MEL

- For Virgin Australia flight 188 from POM arriving at 17:10, postponing the flight arrival time by two hours in BNE would not only offer a shorter connecting time for travel to PER, it would also make it possible to catch connections to WLG and CHC. These improvements would make the PER destination more attractive, and make it possible to enhance connectivity to WLG and CHC.
- For Air Niugini flight 5 arriving in BNE at 16:40, postponing by 60 minutes the current arrival time would shorten the connecting time for beyond travel to PER (currently a three hour connecting time).



The following map illustrates the range limit<sup>17</sup> of the latest aircraft technology from Airbus (A350-900) and Boeing (B787-9):



Figure 27: Range limit for the latest generation of aircraft from Port Moresby (Source: GCMap)

<sup>&</sup>lt;sup>17</sup> For illustration only. Based on published range for the base model of each aircraft type. Specific operating conditions may affect the range of the aircraft.



#### 1.4.14 Peru

#### New route



Figure 28: New route recommendation for Peru

CUZ – SCL

- LATAM Airlines flight 2604 currently departs at 12:45 for LAX. By pushing back the departure time by 40 minutes, it will allow better connections from CUZ and AQP.
- LATAM Airlines flight 2800 for IAD currently departs at 09:20. By pushing back the departure time by 45 minutes, it will enable connections from AYP, CJA, CUZ and AQP.
- LATAM Airlines flight 2638 from SCL currently lands at LIM at 09:30. By bring forward the arrival time by 25 minutes, it will allow onward connections to TBP, CUZ, JUL and CJA.
- Avianca flight 818 to TRU currently leaves LIM at 21:32. Connections from MIA and MEX can be enabled if the departure time is postponed by 45 minutes.



The following map illustrates the range limit<sup>18</sup> of the latest aircraft technology from Airbus (A350-900) and Boeing (B787-9):



<sup>&</sup>lt;sup>18</sup> For illustration only. Based on published range for the base model of each aircraft type. Specific operating conditions may affect the range of the aircraft.



# 1.4.15 The Philippines

#### **New routes**



Figure 30: New routes recommendation for the Philippines

- MNL YYZ
- MNL JFK
- MNL ORD

- MNL SEA
- MNL BNE
- MNL PER

- Philippine Airlines flight 502 from SIN currently arrives into MNL at 14:20. The onward connections to NRT, YVR, PUS, BCD and CEB can be enabled by bring forward the arrival time by 40 minutes.
- Philippine Airlines flight 733 from BKK arrives into MNL at 03:15. Connections to TAC, CEB, MBT, OZC, RXS and BXU will be enabled if the arrival time is brought forward by 30 minutes.
- Philippine Airlines flight 102 to LAX currently leaves MNL at 21:00. By pushing back the departure time by 30 minutes, it will enable connections from BCD, CEB, DVO, TAC and HKG.



- Cebu Pacific flight 109 from HKG currently lands in MNL at 10:35. By bringing forward the arrival time by 40 minutes, it will allow onward connections to TAC, BCD, DGT, CGY and CEB.
- Cebu Pacific flight 311 from TPE arrives in MNL at 03:10. By bringing forward the arrival time by 45 minutes, it will allow onward connections to TAC, CBO, DVO, CGY and CEB.

The following map illustrates the range limit<sup>19</sup> of the latest aircraft technology from Airbus (A350-900) and Boeing (B787-9):



Figure 31: Range limit for the latest generation of aircraft from Manila (Source: GCMap)

<sup>&</sup>lt;sup>19</sup> For illustration only. Based on published range for the base model of each aircraft type. Specific operating conditions may affect the range of the aircraft.



#### 1.4.16 Russia

#### New routes

IATA analyzed the supply and demand to all major OD markets to and from Russia and concluded that Russia is adequately served. As a result, there is no immediate new route opportunity recommendations for Russia. However, IATA would recommend Russia to continue to monitor the market evolution and reassess new air services opportunities on a regular basis.

#### Schedule improvements

Most of the flights to and from APEC economies are concentrated in Moscow Sheremetyevo airport. Therefore, IATA examined flights departing to and from SVO. Based on optimal connecting time-related considerations, IATA developed a series of suggested improvements pertaining to certain flight schedules to and from the airport. Suggested improvements are listed below.

- Aeroflot flight 271 currently arrives at SVO at 15:50 but the arrival time will not allow onward connections to 5 Russian domestic cities, namely AER, KRR, LED, ARH, and KGD. Should Aeroflot flight 271 be able to arrive 55 minutes earlier at 14:55, it will enable such connections to the 5 cities.
- Similarly, if Aeroflot flight 275 from HKT can arrive 55 minutes early at 15:55, it will allow onward connections to RTW, ROV, LED, SIP, KUF, STW, and AER.
- China Eastern flight 5009 from Xi'an is currently arriving at 17:00 and will miss some onward connections with Skyteam partner Aeroflot.
- For the Aeroflot flight 212 to HKG, should the departure time be delayed by 40 minutes to 20:00, it will allow connections from Sochi and LED.
- Postponing the departure time of Aeroflot flight 106 to Los Angeles by 60 minutes will enable connections from 12 domestic cities in Russia, namely KGD, KZN, ROV, VOZ, NBC, SVX, UFA, STW, CEK, KRR, KUF, and ASF.



The following map illustrates the range  $limit^{20}$  of the latest aircraft technology from Airbus (A350-900) and Boeing (B787-9):



Figure 32: Range limit for the latest generation of aircraft from Moscow (Source: GCMap)

<sup>&</sup>lt;sup>20</sup> For illustration only. Based on published range for the base model of each aircraft type. Specific operating conditions may affect the range of the aircraft.



# 1.4.17 Singapore

### New routes

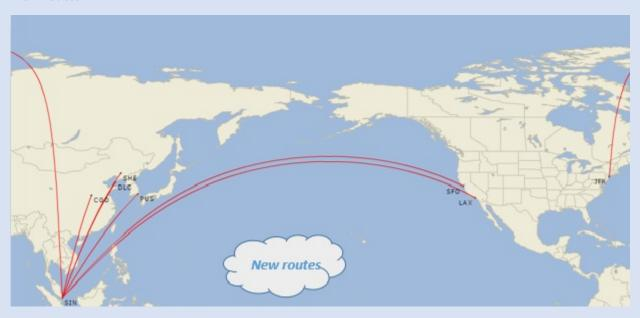


Figure 33: New routes recommendation for Singapore

- SIN JFK
- SIN SFO<sup>21</sup>
- SIN LAX<sup>22</sup>
- SIN PUS
- SIN CGO<sup>23</sup>
- SIN DLC
- SIN SHE

<sup>&</sup>lt;sup>21</sup> United commenced the SIN– SFO route in June 2016

<sup>&</sup>lt;sup>22</sup> Singapore Airlines announced LAX and JFK route would resume once they take delivery of the A350-900ULR aircraft

<sup>&</sup>lt;sup>23</sup> Tigerair commenced the SIN – CGO route in June 2016



#### *Schedule improvements*

- Singapore Airlines flight 950 currently departs SIN for CGK at 06:20. Should the departure time be moved back by 15 minutes to 06:35, it would enable three more connections from CAN, HKG and PVG.
- Singapore Airlines flights 826/828/830/832/836 are currently departing SIN for PVG at 01:15/08:05/09:45/12:45/17:25. Alternating the departure times of these flight by 5 minutes (flight 832), 10 minutes (flights 826/SQ828), and 15 minutes (flights 830/836), would enable 8 more connections of flights arriving from SYD, DPS, CGK and KUL.
- Singapore Airlines flight 118 currently departs SIN for KUL at 18:45. Delaying the departure time by 15 minutes would enable four more connections from MEL, MNL, SGN and CGK.
- Singapore Airlines flights 172 currently departs SIN for SGN at 09:45. Delaying the departure time by 15 minutes would enable 3 more connections from DPS, CGK and KUL.

#### *New aircraft technology*

The following map illustrates the range limit<sup>24</sup> of the latest aircraft technology from Airbus (A350-900) and Boeing (B787-9):



Figure 34: Range limit for the latest generation of aircraft from Singapore (Source: GCMap)

<sup>&</sup>lt;sup>24</sup> For illustration only. Based on published range for the base model of each aircraft type. Specific operating conditions may affect the range of the aircraft.



## 1.4.18 Chinese Taipei

#### New routes



Figure 35: New routes recommendation for Chinese Taipei

TPE – AKLKHH – CGK

- EVA Air flight 52 currently leaves for IAH at 22:00. If the departure time can be delayed by 30 minutes to 22:30, it can potentially catch the connections from BKK, MNL, HKG, and DPS.
- China Airlines flight 53 for BNE currently leaves TPE at 23:50 and misses the connections from PEK and HKG. The connections can be optimized by delaying the departure time by 35 minutes to 00:25.



The following map illustrates the range  $limit^{25}$  of the latest aircraft technology from Airbus (A350-900) and Boeing (B787-9):



Figure 36: Range limit for the latest generation of aircraft from Chinese Taipei (Source: GCMap)

<sup>&</sup>lt;sup>25</sup> For illustration only. Based on published range for the base model of each aircraft type. Specific operating conditions may affect the range of the aircraft.



## 1.4.19 Thailand

#### **New routes**



Figure 37: New routes recommendation for Thailand

- BKK LAX
- BKK JFK
- BKK DLC
- BKK SHE

- BKK SFO
- BKK YVR
- HKT BNE

- Thai Airways flight 121 from CNX currently arrives into BKK at 22:10. By bringing forward the arrival time by 40 minutes, it will enable connections to HND, PEK and ICN.
- Thai Airways flight 476 from SYD currently arrives into BKK at 16:20 and misses the connections to CNX and KBV by 20 minutes. These connections can be enabled by rescheduling the SYD.



- Thai Airways flight 222 from HKT arrives into BKK at 22:00. If the flight can be rescheduled to arrive 30 minutes earlier, it will allow connections onto HND, PEK and ICN.
- Thai Airways flight 491 to AKL currently departs BKK at 18:45. By delaying the departure time by 20 minutes, it will allow connections from CTU, CAN and HKT.
- Bangkok Airways flight 274 from HKT currently arrives into BKK at 16:05. If the arrival time is brought forward by 20 minutes, it will allow connections to CNX, TDX, LPT and CEI.

The following map illustrates the range limit<sup>26</sup> of the latest aircraft technology from Airbus (A350-900) and Boeing (B787-9):



Figure 38: Range limit for the latest generation of aircraft from Bangkok (Source: GCMap)

APEC Project TWG 01 2014A – Develop Air Connectivity in the APEC Region

<sup>&</sup>lt;sup>26</sup> For illustration only. Based on published range for the base model of each aircraft type. Specific operating conditions may affect the range of the aircraft.



### 1.4.20 United States

### New routes



Figure 39: New routes recommendation for the United States

- LAX BKK
- LAX SGN
- JFK SIN<sup>27</sup>
- JFK BKK
- SFO SIN<sup>28</sup>
- JFK MNL
- SFO BKK
- ORD SGN
- SFO SGN

- LAX SIN<sup>29</sup>
- ORD MNL
- SFO MEL
- SEA MNL
- MCO NRT
- LAS NRT
- HNL HKG
- LAX ADL

<sup>&</sup>lt;sup>27</sup> Singapore Airlines announced JFK route would resume once they take delivery of the A350-900ULR aircraft

 $<sup>^{\</sup>rm 28}$  United commenced the SIN – SFO route in June 2016

<sup>&</sup>lt;sup>29</sup> Singapore Airlines announced LAX route would resume once they take delivery of the A350-900ULR aircraft



- Air New Zealand flight 1 currently departs LAX for AKL at 21:30: Delaying the departure time by 15 minutes to 21:45 would enable more than 15 additional connections from the US domestic destinations, including PHL, IAH, BOS, ORD, ATL, LAS, DFW, AUS, as well as from MEX and CUN.
- Virgin Australia flight 2 currently departs LAX for SYD at 22:35. Delaying the departure time by 15 minutes would enable more than 10 additional connections of flights arriving from domestic the US airports, including IAH, SJC, JFK, BOS, DAL, ATL, SMF, RNO and SLC.
- All Nippon Airways flights 5 currently leave LAX for NRT at 12:45. Delaying the departure time by 15 minutes would enable 13 more connections from the US domestic airports, including PHX, ORD, JFK, CVG, SFO, and IAD, as well as MEX, GDL, MTY from Mexico.
- Korean Airlines flight 12 currently departs LAX for ICN at 23:30. Delaying the departure time by 15 minutes to 23:45 would enable 6 more connections from domestic the US airports: DTW, EWR, RDU, DTW, OAK and LAS.
- American Airlines flight 183 leaves LAX for PVG at 11:20. Delaying the departure time by 15 minutes would enable connections from DEN, DFW, CLT, JFK, MCO, SJC, SAN, DEN, DAL and MLM.
- All Nippon Airways flights 7 currently leave SFO for NRT at 12:20. Delaying the departure time by 15 minutes would enable 6 more connections from JFK, PHL, ORD, BOS, SAN and YVR.
- Air New Zealand flight 7 currently departs SFO for AKL at 21:45. Delaying the departure time by 15 minutes to 22:00 would enable more connections from the US domestic destinations (LAS, IAH, MIA, ATL, DFW, DEN, JFK, BUR, as well as from CUN from Mexico).
- United Airlines flight 35 currently departs SFO for KIX at 11:35. Delaying the departure time by 15 minutes would enable more connections of flights arriving from domestic the US airports (IAD, FAT, EWR and PHX).
- Philippine Airlines flight 105 currently departs SFO for MNL at 23:30. Delaying the departure time by 15 minutes to 23:45 would enable more connections from domestic the US airports: CLT, BUR, MSP, EWR, IAD, FLL, IAH, JFK and LAS.
- Delta Air Lines flight 167 currently leaves SEA for NRT at 12:53. Delaying the departure time by 15 minutes would enable 6 more connections from SMF, OAK, BLI, DFW, GEG and EAT.



- Delta Airlines flight 199 currently departs SEA for ICN at 12:08. Delaying the departure time by 15 minutes to 12:23 would enable more connections from the US domestic destinations (DTW, MSP, MDW, DEN, EWR and SNA).
- Hainan Airlines flight 496 currently departs SEA for PEK at 14:00. Delaying the departure time by 15 minutes would enable more connections of flights arriving from PSP, GEG, IAH, BNA, DEN, and YYC.

The following maps illustrate the range limit<sup>27</sup> of the latest aircraft technology from Airbus (A350-900) and Boeing (B787-9):



Figure 40: Range limit for the latest generation of aircraft from New York (Source: GCMap)

APEC Project TWG 01 2014A – Develop Air Connectivity in the APEC Region

<sup>&</sup>lt;sup>27</sup> For illustration only. Based on published range for the base model of each aircraft type. Specific operating conditions may affect the range of the aircraft.





Figure 41: Range limit for the latest generation of aircraft from Los Angeles (Source: GCMap)



## 1.4.21 Viet Nam

### New routes



Figure 42: New routes recommendation for Viet Nam

- SGN LAX
- SGN ORD
- SGN SFO
- SGN PEN

- SGN PER
- SGN BNE
- SGN YYZ
- HAN CGK



#### *Schedule improvements*

- Vietnam Airlines flight 124 currently departs SGN for DAD at 12:55. Should the departure time be moved back by 15 minutes to 13:10, it would enable 2 more connections from REP and TPE.
- Vietnam Airlines flight 262 currently departs SGN for HAN at 23:10. Delaying the departure time of this flight by 15 minutes would enable 3 domestic connections (VCL, BMV, DLI), and one international connection from SYD.
- VietJet Air flight 155 currently departs HAN for SGN at 18:45. Pushing back the departure time by 10 minutes would enable 2 more connections from MFM and ICN.
- Vietnam Airlines flight 416 currently departs HAN for ICN at 23:40. Delaying the departure time of this flight by 15 minutes would enable 6 additional domestic flights (from SGN and PQC) to connect.
- Vietnam Airlines flight 506 currently departs HAN for CAN at 12:40. Delaying the departure time of this flight by 15 minutes would enable 7 additional domestic flights (from SGN, UIH, VCL, PXU, VDH, PQC and CXR) to connect.

### *New aircraft technology*

The following map illustrates the range limit<sup>28</sup> of the latest aircraft technology from Airbus (A350-900) and Boeing (B787-9):



Figure 43: Range limit for the latest generation of aircraft from Ha Noi (Source: GCMap)

<sup>&</sup>lt;sup>28</sup> For illustration only. Based on published range for the base model of each aircraft type. Specific operating conditions may affect the range of the aircraft.



## 1.5 General recommendations to improve connectivity in APEC

Air connectivity is usually assessed from the perspective of an airline, or a destination, and this is a unique assessment because it is from the perspective of an economic region.

This project focused on market demand and it is recognized that there are many other components that need to be taken into consideration before a new route is implemented including government perspectives, and airlines perspectives including financial modeling and many other inputs.

In addition to the recommended new routes, and schedule improvements, IATA recommends the following:

- Strengthening tourism cooperation on air connectivity among the APEC economies, as instructed by APEC Tourism Ministers in the Lima Declaration of the last TMM9, since increased international and domestic connectivity can help regionally distribute the social and economic benefits of tourism
- Engage with APEC working groups including the Tourism Working Group (TWG), the Transport Working Group (TPTWG) and the Business Mobility Group (BMG)"in order to further liberalize the air services market to other APEC economies allowing the fullest access to the major airports in the economy
- Start engaging with airlines early and provide the fullest support to the airlines involved because new air route development is usually a lengthy process as it involves a significant amount of investments from the airline to open a new route
- Work closely with different stakeholders for example tourism boards, the Chamber of Commerce etc. to gain a deeper understanding of the development of the aviation demand
- Encourage airlines to explore the opportunities on the ultra-long-haul market when they take delivery of new generation of long-haul aircraft
- Ensure adequate long term planning and investments are in place for the aviation infrastructure
- Closely work with the airline industry to enhance sustainability and profitability of the industry
- Explore the possibility of improving security and travel facilitation with electronic or smart visa systems as advocated by the World Economic Forum (WEF), United Nations World Tourism Organization (UNWTO), the World Travel and Tourism Council (WTTC), and other organizations
- Reduce Passenger Movement Charge on international air passengers



# Appendix A: Methodology

This section explains the methodology applied by IATA and presents the data used to feed the various underlying analysis. To conduct the analysis, IATA took systematic steps identified in Figure 44.

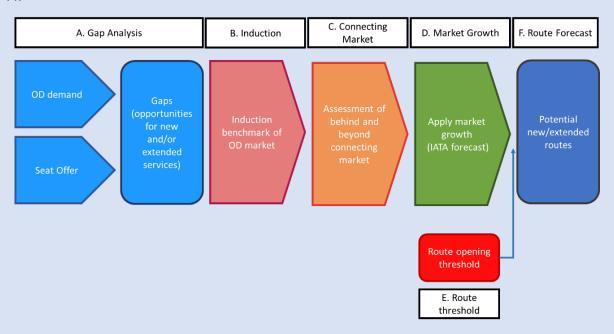


Figure 44: Process used to complete analytical work

The first step involved a demand-supply gap analysis aimed at identifying the unserved routes, and presenting potential demand for future development. The size that this potential demand could actually represent if turned into direct service in the future was subsequently forecast, using realistic assumptions related to induction, connecting potential, and demand growth.

# Data fueling the model

Principal data for the model originates from Airport IS. IATA's Airport IS system uses IATA billing and settlement plan data to provide detailed demand and supply information on total air traffic. This data has been available for over a 10-year historical period (since 2005).

Approximately 18,500 international APEC routes were analysed in the execution of this study. Airport IS data was particularly relevant in the gap analysis and assumption development.

Academic articles and published ratios were also used to justify some of the assumptions, including induction and origin destination traffic captured through direct service.



For some of the other variables used in the final traffic determination, economic forecasts were extracted from IHS Global Insight, one of the world's largest commercially available economic databases.

Tourism data was mainly extracted from the World Travel and Tourism Council.

## Gap analysis

IATA applied a funnel approach in conducting the analysis. It first considered the market at the economy pair level, followed by city pairs leading to a market potential assessment (see figure below). Both seat supply and seat demand were considered in the analysis to identify gaps in air service.

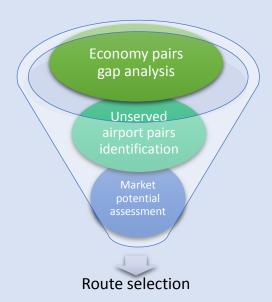


Figure 45: Funnel approach used to conduct analysis

The economy-pair analysis allowed IATA to identify unserved markets. The analysis showed that there is a daily demand of 1,643 Passengers Daily Each Way (PDEW) via existing connecting routes between the United States and Viet Nam where no non-stop service is presently available.

When extending the analysis down to the city pairs, it was possible to identify the largest unserved routes between the two economies. There are, for instance, 221 PDEW traveling between SGN and LAX.



The top 30 unserved routes for the entire APEC region are presented in the table below.

Origin Airport	Origin Economy	Destination Airport	Destination Economy	2015 OD Demand	Currently Served non-stop?	1-stop seats in 2015
MNL	The Philippines	YYZ	Canada	224	No	184
LAX	United States	SGN	Viet Nam	221	No	0
JFX	United States	MNL	The Philippines	202	No	178
JFX	United States	SYD	Australia	191	No	391
JFX	United States	SIN	Singapore	190	No	427
SFO	United States	SIN	Singapore	179	No	591
LAX	United States	BKK	Thailand	165	No	199
SFO	United States	SGN	Viet Nam	162	No	0
JFX	United States	MEL	Australia	133	No	0
PUS	Republic of Korea	SIN	Singapore	128	No	0
LAX	United States	SIN	Singapore	124	No	410
SAN	United States	YVR	Canada	123	No	28
JFX	United States	ВКК	Thailand	121	No	0
JFX	United States	ITM	Japan	110	No	0
JFX	United States	SGN	Viet Nam	106	No	0
MCO	United States	NRT	Japan	105	No	246
SIN	Singapore	SHE	China	104	No	278
BKK	Thailand	DLC	China	99	No	197
IAH	United States	MNL	The Philippines	99	No	0
SHE	China	BKK	Thailand	97	No	45
JFX	United States	FOC	China	95	No	90
HKT	Thailand	BNE	Australia	94	No	0
LGA	United States	CUN	Mexico	91	No	44
LAX	United States	CGK	Indonesia	90	No	0
FLL	United States	YVR	Canada	88	No	12
MNL	The Philippines	BNE	Australia	85	No	66
MIA	United States	YVR	Canada 83 No		0	
MIA	United States	YVR	Canada	83 No		9
SFO	United States	BKK	Thailand	82	No	0
SEA	United States	MEX	Mexico	81	No	34

Table 1: Top 30 unserved routes within APEC, 2015 data



### Induction

To determine realistic estimates of the success of new air service, various assumptions were considered and applied to current passenger demand.

Induction is a well proven concept that explains how new direct air service has a significant impact on increasing the total number of O&D passengers on a city pair market. This is due to product improvement: shorter travel time, greater convenience, and more affordable ticket prices. The extent to which the market will be stimulated varies based on current levels of service (price and flight frequency) offered on a particular route. As stated in the Successful Air Service Development presentation (ICF International, 2014) a market's first non-stop flight can stimulate demand 100% to 300%.

IATA quantified this induction value to show a relationship between two primary factors: region pair and the size of the market before a new route is initiated.

The table below shows a sample of the stimulation rates considered for the analysis. For some instances where inadequate data (less than 4 routes) was available to conduct a region pair analysis, other variables were considered including the average of all routes, the average of long-haul routes or the average of short-haul routes, depending on the specific market.

Market	Base of 10,000 annual pax	Base of 25,000 annual pax	Base of 50,000 annual pax
All APEC Economies	130%	42%	18%
Long Haul	101%	36%	16%
Short Haul	150%	50%	21%
Australasia - South East Asia	159%	75%	44%
North America-Asia	104%	40%	
Asia - South East Asia	162%	53%	
Asia - North East Asia	155%	58%	27%
South East Asia - China	203%	78%	
South East Asia - North East Asia	125%		
Within Asia	160%	55%	24%
Within Southeast Asia	205%		

Table 2: Induction rates used during the analysis



## Connecting potential

Increasing the quality of connections through alliance agreements, codeshares, shorter journey times or fewer stops increases overall travel demand in connecting markets. It is a normal phenomenon for new routes to not only increase demand for the city pairs served but also for beyond and behind destinations that are now more easily accessible (Swan, 2008). On long-haul routes, typically two-thirds of the passengers will make a connection.

IATA's analysis found that connecting markets would stimulate at various rates depending on the region of origin and the hub airport being flown through. These ratios are applied in determining the impact of a new route on connecting flows.

Table 3 below shows an example for Viet Nam:

	SGN	HAN
North America	16.2%	
Australasia	39.9%	
Asia	9.7%	5.3%
South East Asia	9.4%	3.7%
China	4.9%	7.2%
North Asia	14.4%	13.7%

Table 3: Connecting potential rates used when flying to/from APEC regions and SGN/HAN

	LAX	SFO	ORD	BNE	MEL	YYZ
South East Asia	31.3%	19.9%	94.7%	12.7%	9.3%	49.6%

Table 4: Connecting potential rates used when flying to/from South East Asia to a selection of other main hubs

## Demand growth

This refers to the consideration of the natural growth observed on a market segment. IATA Economics publishes a detailed inter- and intra-regional global traffic forecast. These demand growth forecasts were used to provide a regionally specific rate of growth to and from Thailand between 2016 and 2018.



Growth was typically seen to be around 5%. Demand growth also refers to the fact that approximately 80% of a market will choose a non-stop flight option if it is available (Belobaba, 2015).

#### Other

Other factors, including distance and available traffic rights, were used to refine the assessment of potential new service to be offered. Distance determines the feasibility of offering a non-stop flight with existing technology, using 15,000km as a maximum distance. Available traffic rights consider the bilateral agreements between economies and the current use of those bilateral rights.

### Final route forecast

After conducting the gap analysis and applying the established rates from the various assumptions, the future market potential was estimated, as illustrated in Figure 46 below for the SGN-LAX route.

				1	2	4	
Origin Airport	Destination Airport	Destination Economy	2015 OD Non- direct Demand	OD Captured Though Deorect Service	OD Stimulation	Behind/Beyond Connecting Potential	Caculations
SGN	LAX	United States	(A) 221	(B) 80%	(C) 12%	(D) 31%	
				(1) 177	24		(1) = AxB
				(2)	21		(2) = 1xC
			Subtotal (3)		198		(3) = 1+2
		BNE-MNL Total Market Potential (2015 Base)				(4) 288	(4) = 3/(1-D)

Figure 46: Example of the various assumptions being applied to determine the potential for new air service.



# Appendix B: Overview of IATA and IATA Consulting

#### IATA

IATA: The International Air Transport Association was founded in 1945 as the prime vehicle for interairline cooperation in promoting safe, reliable, secure and economical air service for the benefit of the world's consumers. IATA is fully committed to supporting the commercial aviation industry's stakeholders and governments in their efforts to achieve profitability and long-term viability.

#### IATA's mission:

To represent, lead, and serve the airline industry.

#### IATA's vision:

To be the force for value creation and innovation driving a safe secure and profitable air transport industry that sustainably connects and enriches our world.

#### IATA in numbers:

- 250+ member airlines
- 83% of total air traffic
- D387B processed by IATA financial systems
- 1,400+ employees
- 54 offices in 53 countries

#### **IATA Consulting**

#### **IATA Consulting overview**

IATA Consulting has comprehensive experience in the full array of business challenges facing the aviation sector. Serving the airline industry for 70 years, IATA has developed unrivalled practical experience, which we bring forth to provide the best solutions to our clients.

With our depth and breadth of aviation industry experience, we assist clients to maximize the value of their operating model, realize growth ambitions and gain insights that translate into sustainable competitive advantages.



#### IATA Consulting has expertise in the following areas:



#### **SAFETY & FLIGHT OPERATIONS**

Solutions for aviation organizations and airlines to improve safety, efficiency and air transport management.



#### **ENVIRONMENT & ECONOMICS**

Solutions for fulfilling the vision of a safer, more competitive and sustainable aviation industry.



#### **AIRLINES**

Solutions to achieve real and lasting results in every aspect of airline commercial and operational management.



#### **AIRPORTS, PASSENGERS & SECURITY**

Solutions to plan your airport efficiently to avoid costly mistakes and profit from untapped opportunities.



#### **GROUND HANDLING & CARGO**

Solutions to optimize your operations and improve your safety and security while reducing costs.

#### **Our Clients**

IATA Consulting has successfully demonstrated its capabilities by providing airlines, airports, tourism offices, and other organizations with accurate, unbiased and reliable high quality information and analysis to help them define and understand their markets, while ensuring their long-term facility development and financial success.

IATA is trusted by multiple clients all over the world including airlines, airports, governments and aviation institutions.





#### Why IATA Consulting was chosen for this project

IATA has, over time, recruited and retained some of the most highly experienced and capable aviation consulting resources within the aviation industry. Due to its position at the heart of the industry, IATA has access to exceptionally skilled and informed subject matter experts and specialists. IATA Consulting's objective is to make a positive difference in its clients' performance, while delivering quality services to all industry stakeholders.

IATA Consulting provides its customers with vast knowledge and expertise in all sectors of the industry worldwide. Our approach has been finely tuned to leverage IATA's global presence and industry thought leadership position in the development of tailored solutions that fit with local cultural considerations and embody international best practices. Our consultants rely on international state-of-the-art standards, unmatched access to data, and products and expert resources to provide cost-efficient and highly informed solutions.

IATA is backed by a robust set of decision support tools, Airport IS and Pax IS have been essential to undertake this study.



**Airport IS** and **Pax IS** are the most comprehensive aviation databases available in the marketplace, capturing 100% of traffic around the world and bringing together total market supply and demand under a single platform. The data provided is accurate and reliable as it is captured through IATA's Billing and Settlement Plan (BSP).

# Produced by



## **International Air Transport Association**

Head Office Canada: 800 Place Victoria, PO Box 113 Montreal H4Z 1M1, Quebec, Canada

www.iata.org/consulting

For

Asia-Pacific Economic Cooperation Secretariat 35 Heng Mui Keng Terrace Singapore 119616

Tel: (65) 68919 600 Fax: (65) 68919 690 Email: <u>info@apec.org</u> Website: <u>www.apec.org</u>

© 2016 APEC Secretariat

APEC#216-TO-01.3